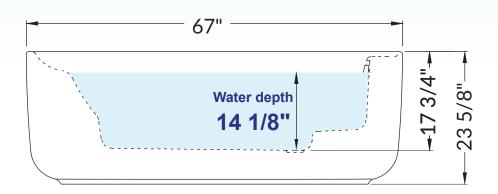
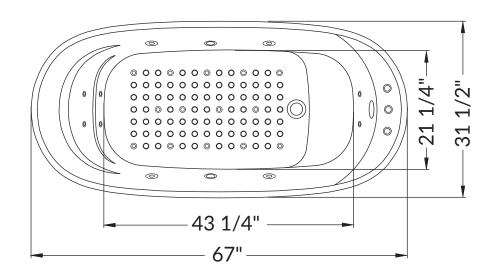
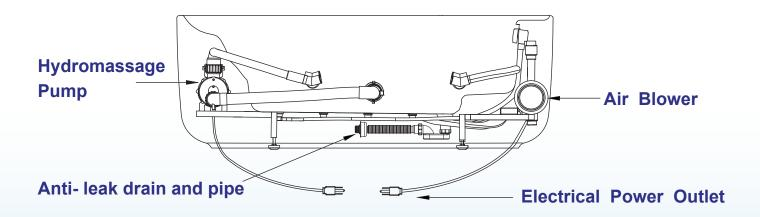
B0035/BTS1635







IMPORTANT

INFORMATION

- Measurements are ±1/2" and subject to change without notice
- Specifications & Configurations are subject to change without notice
- Pls measure tub on-site before installation

- Please note that installer(s) must be certify or warranty will be voided.
- Measurements herein supersede all others published prior to purblication date shown below
- Before ordering or installing, please consider future access to equipment